

JAWAHARLAL NEHRU COLLEGE PASIGHAT

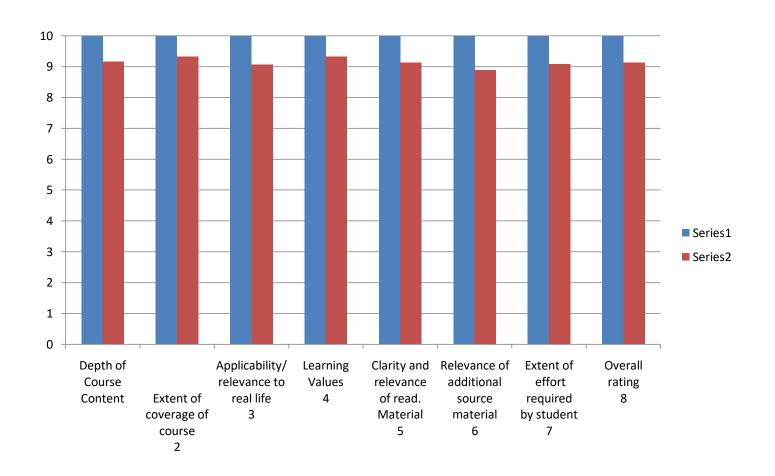
STUDENT FEED BACK ON COURSES FOR SESSION- 2020-21 1. WE COLLECTED ANSWERS OF STUDENT QUESTIONNAIRES FORMAT –I AND FORMAT –V FROM B.A./B.Sc.-VI SEM FOR ALL SUBJECTS. SINCE HONS. COURSES COVER EVERY TOPICS IN DEPTH AND DETAIL. SO QUESTIONNAIRES WERE COLLECTED SPECIALLY FROM HONS. STUDENTS.

2. AFTER CALCULATION WE GOT AVERAGE MARKS OF THE POINTS GIVEN IN QUESTIONNAIRES USING THE 10 POINT SCALE FOR FORMAT I.

. HERE IS THE AVERAGE MARKS IN 10 POINT SCALE CALCULATED BY US FROM QUESTIONNAIRES OF FORMAT I:

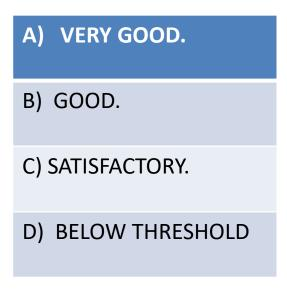
	Depth of course content 1	Extent of coverage of course 2	Applicabili ty/relevanc e to real life	Learning values 4	Clarity and relevance of reading Material 5	Relevance of additional source material 6	Extent of effort required by student 7	Overall rating 8
FULL MARKS	10	10	10	10	10	10	10	10
AV. MARKS	9.16	9.33	9.06	9.33	9.13	8.89	9.09	9.14

4. HERE IS THE BAR DIAGRAM WHICH SHOWS THE AVERAGE MARKS IN COMPARISION TO 10 POINT SCALE.



6. NOW WE PRESENT OVERALL RATING PROGAMME OF STUDY BY STUDENTS. FOR THIS WE COLLECTED ANSWERS OF QUESTIONNAIRE OF FORMAT V.

7. THERE WERE FOLLOWING ANSWERS FOR OPTIONS:



FOLLOWING ARE THE DATA IN PERCENTAGE FORM (%) OBTAINED FROM FORMATE V.

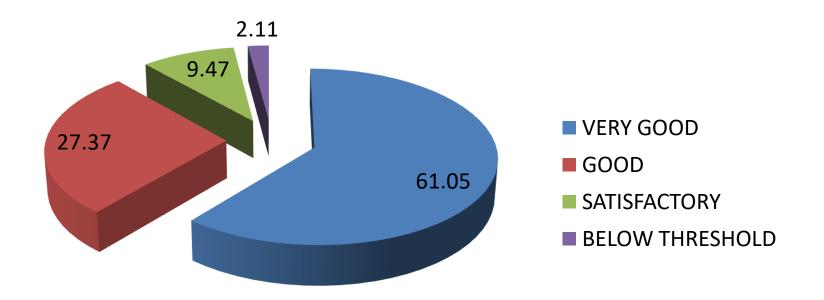
	VERY GOOD	GOOD	SATISFACTORY	BELOW THRESHOLD
1. ACADEMIC CONTENT	61.05	27.37	9.47	2.11
2. USEFULNESS OF TEACHING MATERIAL	44.21	34.74	12.63	8.42
3. USEFULNESS OF FURTHER LEARNING	42.11	36.84	13.68	7.37
4. TIMELINESS OF PRACTICAL WORK	50.53	27.37	12.63	9.47

	VERY GOOD	GOOD	SATISFACTORY	BELOW THRESHOLD
5. EDUCATIVE VALUE OF MID-PROGRAMME PLACEMENT	48.42	30.53	11.58	9.47
6. GIVING & GETTING HELPFUL FEED BACK	58.95	29.47	8.42	3.16
7. FAIRNESS OF EVALUATION	56.84	28.42	12.63	2.11
8. INTERACTION WITH FACULTY	61.05	27.37	11.58	0
9. INTERACTION WITH ADMINISTRATION	51.58	30.53	11.58	6.32
10. LIBRARY FACILITY	54.74	25.26	12.63	7.37

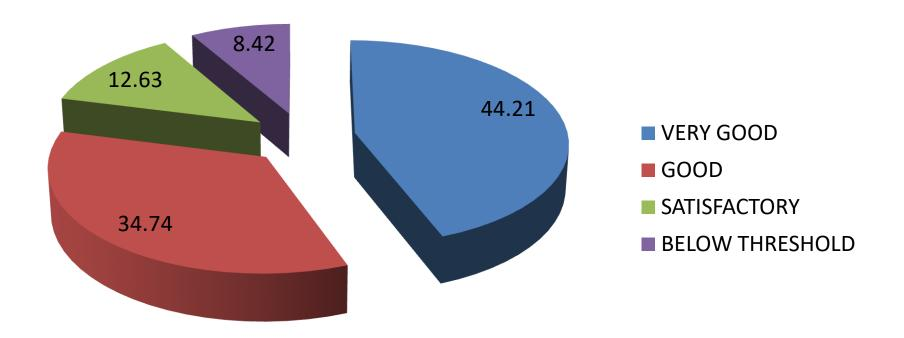
	VERY GOOD	GOOD	SATISFACTORY	BELOW THRESHOLD
11. COMPUTER FACILITY	34.74	38.95	12.63	13.68
12. HOSTEL FACILITY	41.05	41.05	7.37	10.53
13. RECREATIONAL FACILITY	33.68	40	13.68	12.63
14. EXTRA CURICULAR ACTIVITIES				
	41.05	41.05	8.42	9.47
15. SPORTS FACILITY	48.42	29.47	6.32	15.79

8. AFTER GETTING THERE PERCENTAGE OF MARKS FOR EVERY ITEMS WE PRESENT THE PIE CHART WHICH FOLLOWS:

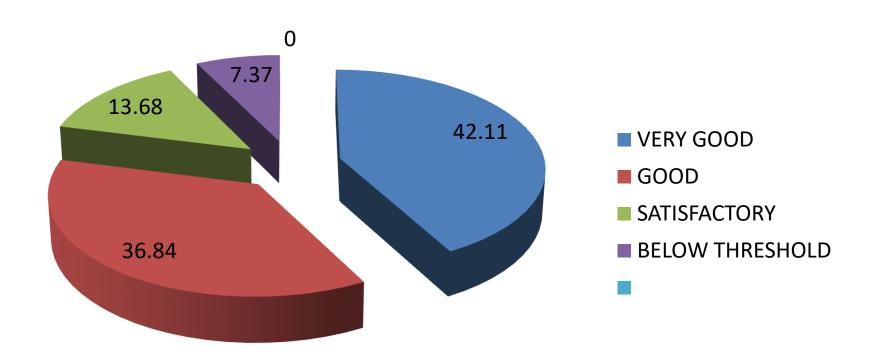
1. ACADEMIC CONTENT



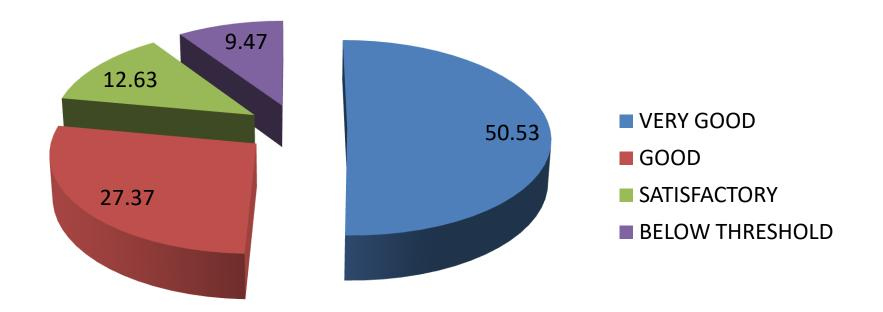
2. USEFULNESS OF TEACHING MATERIALS



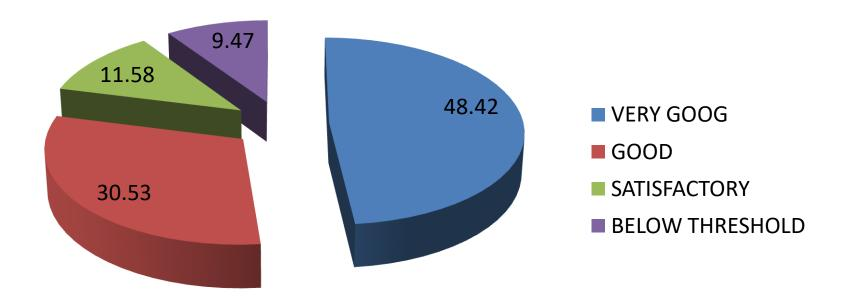
3. USEFULNESS OF STUDY GROUP IN FURTHER LEARNING



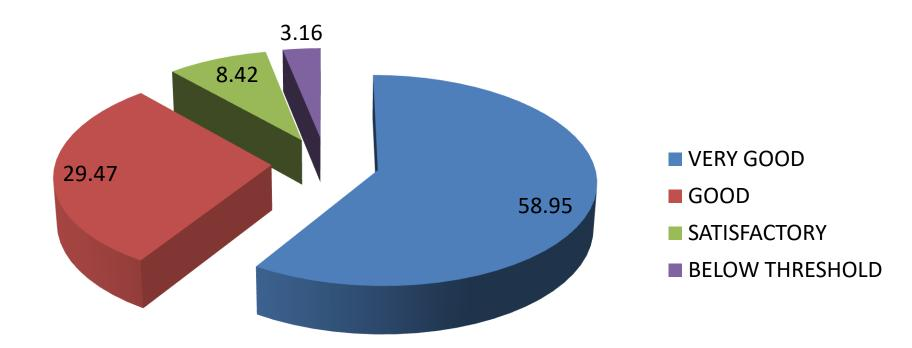
4. TIMELINESS OF PRACTICAL WORK



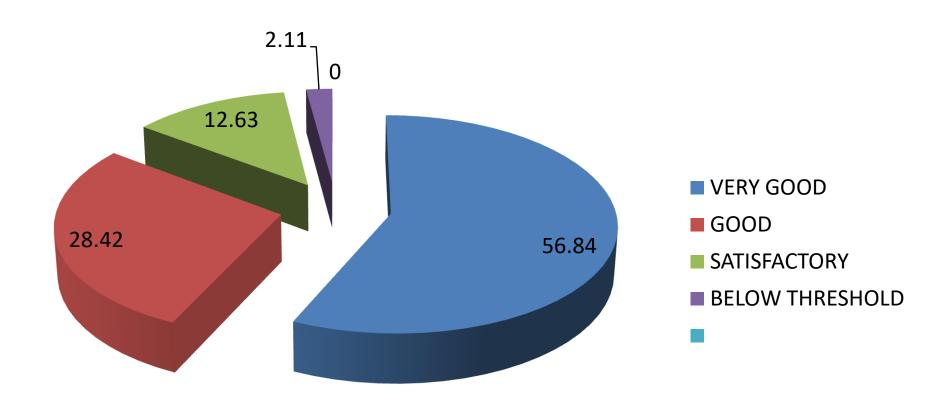
5. EDUCATIVE VALUE OF THE MID-PROGRAMME PLACEMENT



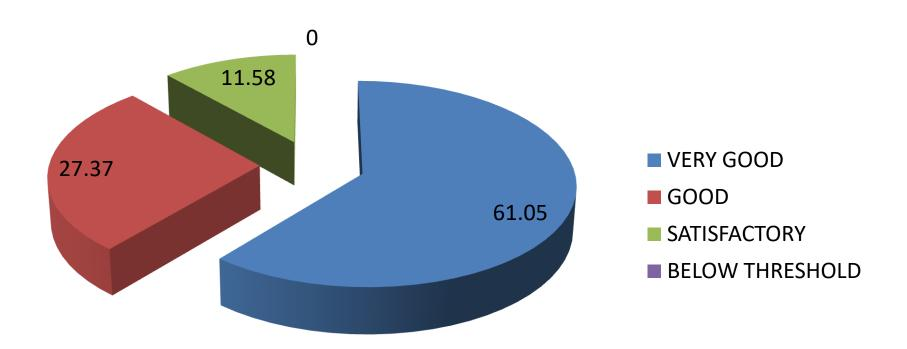
6. GIVING AND GETTING HELPFUL FEEDBACK



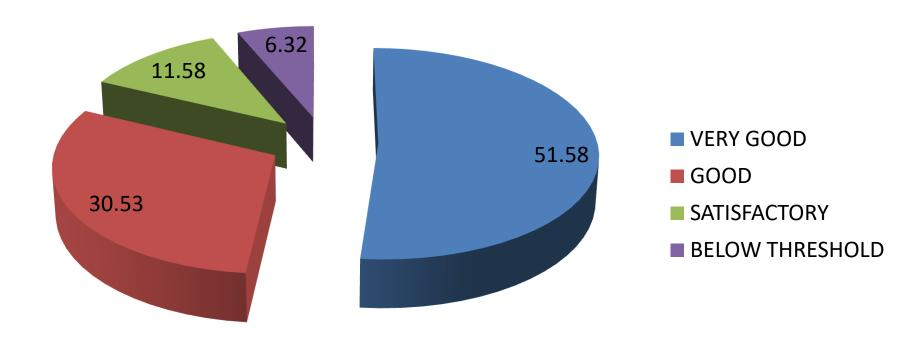
7. FAIRNESS OF EVALUATION



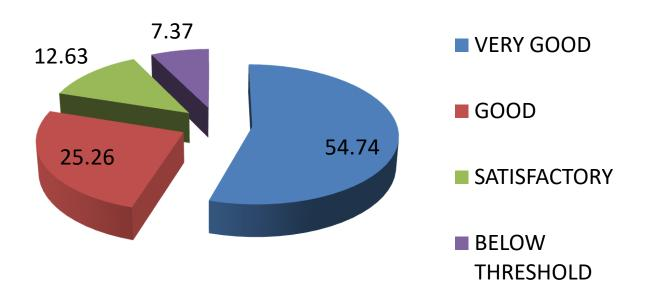
8. INTERACTION WITH FACULTY



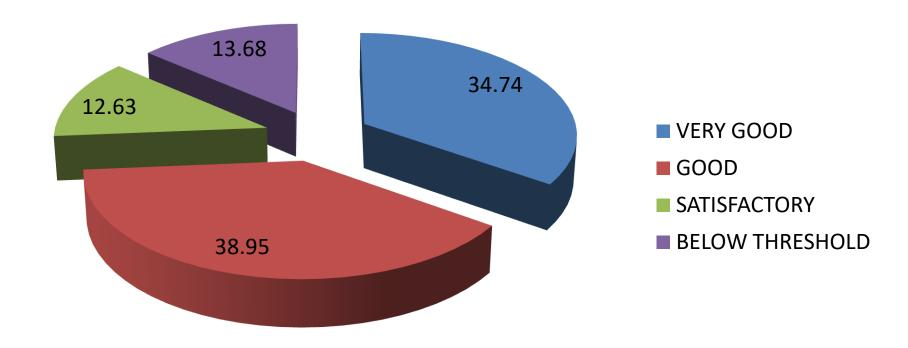
9. INTERACTION WITH ADMINISTRATION



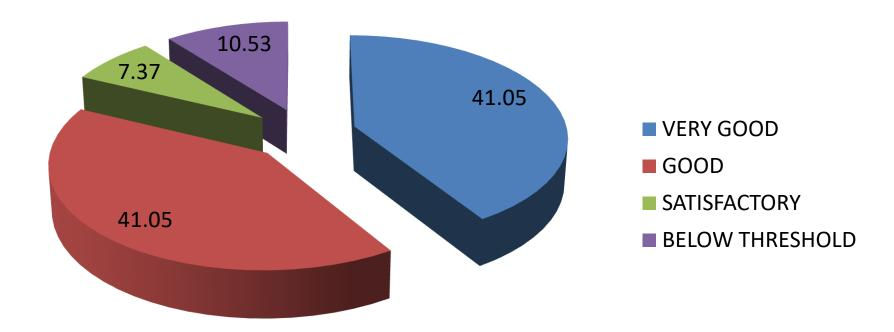
10. LIBRARY FACILITY



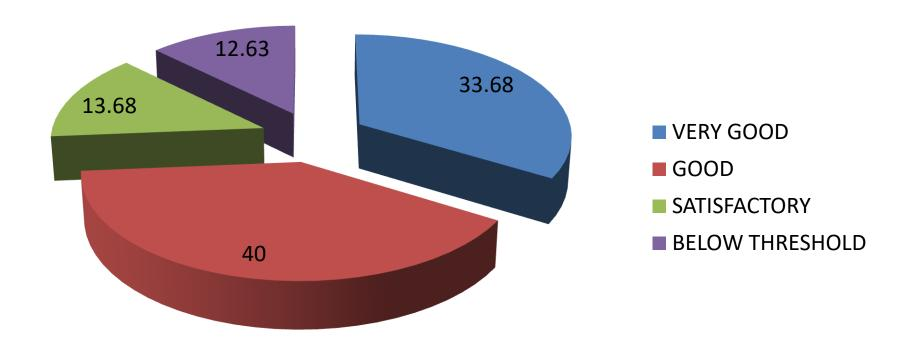
11. COMPUTER FACILITY



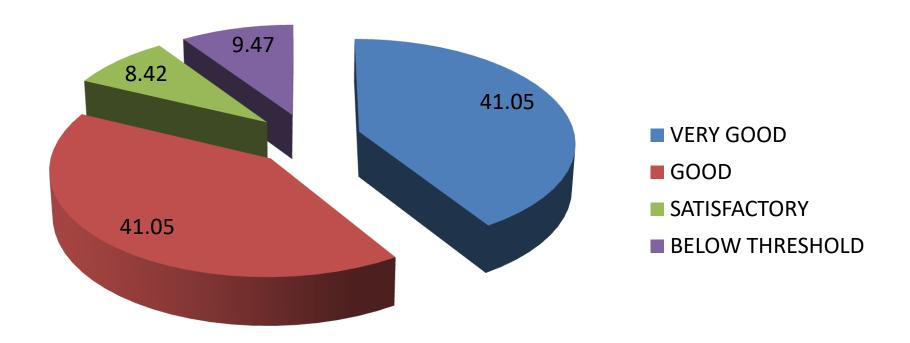
12.HOSTEL FACILITY



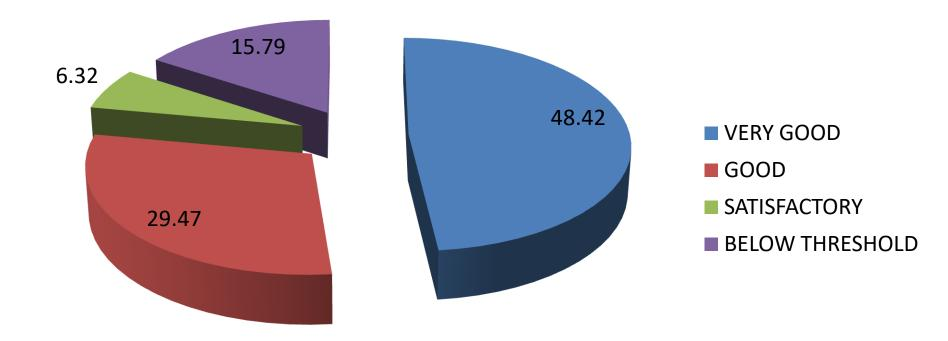
13. RECREATIONAL FACILITY



14.EXRACURRICULAR ACTIVITIES



15. SPORTS FACILITIES



STUDENT FEED BACK ON TEACHERS FOR SESSION- 2020-21

HERE IS THE AVERAGE MARKS IN 10 POINT SCALE CALCULATED BY US:

	Knowled ge base of teacher 1	Communica	Sincerity and Commitment	Interest generate d by the teacher 4	Ability to integrate course material with enviromen t	Ability to Integrate content with other course 6	Accessibility of the teacher in and out of the class	to design	Provision of sufficient time for feedback 9	Overall Rating 10
FULL MARKS		10	10	10	10	10	10	10	10	10
AV. MARKS	uh	9.46	9.52	9.43	9.36	9.36	9.48	9.42	9.45	9.63

TEACHERS FEED BACK ON INSTITUTION FOR SESSION- 2020-21

	VERY GOOD	GOOD	SATISFACTORY	BELOW THRESHOLD
1. Syllabus is suitable to the course	46.34	41.46	12.2	0
2. Syllabus is need based	53.66	39.02	7.32	0
3. Aims and objectives of the syllabus are well defined and career to teachers and students	56.1	36.59	7.32	0
4. Course content is followed by corresponding reference materials	51.22	43.9	4.88	0
5. Sufficient number of prescribed books are available in the library	39.02	41.46	14.63	4.88

	VERY GOOD	GOOD	SATISFACTORY	BELOW THRESHOLD
6. The course/syllabus has good balance between theory and application	41.46	46.34	12.2	0
7. The course/syllabus has made me interest in the subject area	48.78	39.02	9.76	2.44
8. The course/syllabus has increased my knowledge and perspective in the subject area	39.02	56.1	4.88	0
9. The course/program of studies carries sufficient number of optional and papers	2/15	E0 E1	7 22	0
	34.15	58.54	7.32	0
10. The books prescribed/listed as reference materials are relevant, updated and appropriate	46.34	43.9	9.76	0

	VERY GOOD	GOOD	SATISFACTORY	BELOW THRESHOLD
11. Infrastructural facilities such as teachers room, classrooms, reading room and toilets are available	41.46	41.46	14.63	2.44
12. Staff canteen is available in the college	60.98	34.15	4.88	0
13. Test and exams are conducted on time with proper coverage of the syllabus	65.85	26.83	4.88	2.44
14. I have the freedom to propose, modify, suggest and incorporate new topic in the syllabus	26.83	36.59	19.51	17.07
15. I have the freedom to adopt new techniques/ strategies of teaching such as seminar presentation, group discussion and learners participation	63.41	26.83	9.76	0

	VERY GOOD	GOOD	SATISFACTORY	BELOW THRESHOLD
16. I have the freedom to adopt new techniques/ strategies of testing and assessment of students	48.78	43.9	7.32	0
17. The environment in the department is conducive to teaching and research	51.22	41.46	4.88	2.44
18. The administration is teacher friendly	82.93	9.76	4.88	2.44
19. The university/college provide adequate and smooth support for project and research facilities.	41.46	39.02	17.07	2.44
20. The university/college provide adequate funding and support to faculty members for upgrading their skills and qualifications.	51.22	29.27	14.63	4.88
21. Provision of professional development are non discriminatory and fare.	58.54	31.71	9.76	0

THANK YOU